# Weekly commentary

# BlackRock.

October 16, 2023

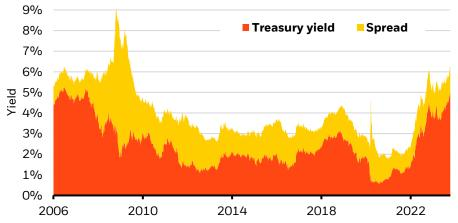
# U.S. yields: two-way volatility ahead

- We turn tactically neutral long-term Treasuries as markets price high-for-longer policy rates but stay underweight strategically. We cut high quality credit again.
- U.S. stocks steadied last week as Q3 earnings season started. Ten-year Treasury yields dipped. U.S. core CPI reinforced why we see the Fed holding policy tight.
- China GDP and Japan inflation are in focus this week. We see China on a lower growth path and higher inflation in Japan paving the way for a policy change.

We have been underweight long-term U.S. Treasuries since late 2020 as we saw the new macro regime heralding higher rates. U.S. 10-year yields at 16-year highs show they have adjusted a lot – but we don't think the process is over. We now turn tactically neutral as policy rates near their peak. The next step is not overweight: we see investors demanding more compensation for bond risk and stay underweight on a long-run, strategic horizon. We downgrade high grade credit further.

#### Yield surge

U.S. Treasury yield and corporate investment grade credit spread, 2006-2023



Sources: BlackRock Investment Institute, with data from LSEG Datastream, October 2023. Notes: The chart shows the yield of the Bloomberg U.S. Corporate Investment Grade Index broken into option-adjusted spread (yellow) over U.S. Treasuries (orange).

We've long said higher interest rates are a key part of the new regime. Why? Supply constraints make inflation persistent; bond supply is swelling due to high deficits; and macro and geopolitical volatility abound. That's why we went underweight long-term Treasuries on a six- to 12-month tactical horizon when yields were below 1%. We expected investors to demand more compensation, or term premium, for the risk of holding bonds. That has started to occur in recent months, but the repricing of Federal Reserve policy rates has been a big part of the yield move (orange area in chart) since the Fed's first hike in 2022. We see the yield surge driven by expected policy rates nearing a peak. Rising term premium will likely be the next driver of higher yields. We think 10-year yields could reach 5% or higher on a longer-term horizon. Yet the gap between investment grade credit and 10-year bond yields hasn't widened as we expected, so we further downgrade credit.



**Jean Boivin**Head – BlackRock
Investment Institute



Wei Li Global Chief Investment Strategist – BlackRock Investment Institute



Alex Brazier

Deputy Head –

BlackRock Investment
Institute



Michel Dilmanian
Investment Strategist –
BlackRock Investment
Institute

Visit BlackRock Investment Institute for insights on the global economy, markets and geopolitics.

BlackRock Investment Institute We now see about equal odds that Treasury yields swing in either direction. In other words, we see two-way volatility ahead. One reason: The Fed is likely nearing the end of its fastest hiking cycle since the 1980s after raising rates into restrictive territory. We see policymakers shifting to assessing financial conditions. Fed officials said last week that tightening financial conditions due to surging long-term yields are likely doing some of the Fed's work for it. The U.S. economy has already stagnated for the past 18 months after averaging GDP and gross domestic income – which adds up incomes and profits of households and firms. Further damage from rate hikes will likely become clearer over time. We think these conditions bring us closer to when the "politics of inflation," or pressure on the Fed to curb inflation, will turn into pressure to stop hurting economic activity with tight monetary policy. We still see the Fed holding policy tight to lean against inflationary pressures.

We think long-term yields have not fully adjusted yet. They will eventually resume their march higher as term premium gradually rises, in our view, to account for greater macro volatility, persistent inflation plus large <u>fiscal deficits</u> and debt issuance. In the near term, inflation is easing as <u>pandemic mismatches</u> unwind from consumers shifting spending back to services from goods. We see inflationary pressures on a <u>rollercoaster ride</u> beyond the near term as an aging population shrinks the workforce, fueling wage and overall inflation. That backdrop begs the question: What will be the neutral policy rate that neither stimulates nor slows activity? Drivers of further yield jumps and tightening financial conditions are up for debate, too. These uncertainties are set to create more volatility in the near term, without yields moving in a clear direction.

We fund our tactical upgrade by further downgrading IG credit tactically after recently <u>going underweight</u> last month. Why cut IG and not the lower quality high yield credit? We have expected U.S. credit spreads to widen due to rate hikes. Yet the IG spread has tightened since the Fed's first hike, while high yield has widened. We also opt to further downgrade IG rather than high yield to avoid reducing our portfolio risk levels and exposure to risk assets.

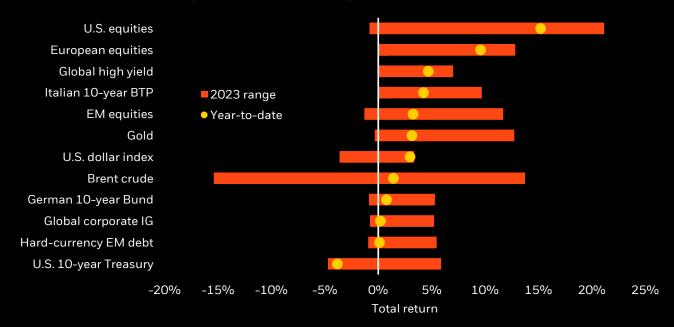
Bottom line: We turn tactically neutral long-term Treasuries but stay underweight strategically. Instead of IG credit, we tap into quality in short- and long-term Treasuries and U.S. agency mortgage-backed securities (MBS). Agency MBS carry minimal default risk given the implicit protection offered by the U.S. government.

## Market backdrop

U.S. stocks steadied for a second week, while 10-year Treasury yields retreated from 16-year highs hit earlier in the month. We think the volatility in long-term yields is likely to persist, even as central banks have likely reached peak policy rates. Fed comments this week that higher longer-term yields were doing the policy tightening work for them helped confirm this. But a renewed surge in U.S. core services CPI excluding housing reinforced why we think the Fed will hold tight on policy.

#### **Assets in review**

Selected asset performance, 2023 year-to-date return and range



Past performance is not a reliable indicator of current or future results. Indexes are unmanaged and do not account for fees. It is not possible to invest directly in an index. Sources: BlackRock Investment Institute, with data from LSEG Datastream as of Oct. 12, 2023. Notes: The two ends of the bars show the lowest and highest returns at any point in the last 12-months, and the dots represent current year-to-date returns. Emerging market (EM), high yield and global corporate investment grade (IG) returns are denominated in U.S. dollars, and the rest in local currencies. Indexes or prices used are: spot Brent crude, ICE U.S. Dollar Index (DXY), spot gold, MSCI Emerging Markets Index, MSCI Europe Index, LSEG Datastream 10-year benchmark government bond index (U.S., Germany and Italy), Bank of America Merrill Lynch Global High Yield Index, J.P. Morgan EMBI Index, Bank of America Merrill Lynch Global Broad Corporate Index and MSCI USA Index.

#### Macro take

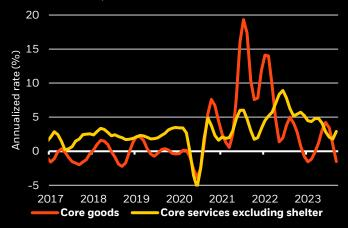
U.S. core consumer prices – excluding energy and food – rose 0.3% in September, bringing the annual inflation rate down to a two-year low of 4.1%. While still much higher than the Fed's 2% policy target, we expect inflation to fall further.

Goods prices are falling as spending further normalizes toward services and away from goods. See the orange line in the chart. Yet core services inflation excluding housing ticked higher. See the yellow line. It's not running at a pace consistent with inflation falling to the Fed's 2% target, but we think it's heading lower. Companies are more easily hiring workers now versus when the economy was restarting. That should cool wage growth, a key driver of services inflation.

The Fed will welcome that U.S. core inflation is cooling. But we still think it will keep policy tight. Why? An aging population is constraining the workforce. That means job gains must slow or else inflation could bounce back above 2% going into 2025. That's why we don't see big rate cuts coming even as economic growth stagnates. Read our latest Macro take post <a href="https://example.com/here/beta/40/26/">https://example.com/here/beta/40/26/</a>

#### Services inflation stays sticky

Core CPI inflation, 2017-2023



Source: BlackRock Investment Institute, U.S. Bureau of Labor Statistics, with data from Haver Analytics, October 2023. Notes: The chart shows core goods and services inflation measured by the change in the most recent three-month average over the preceding three months, at an annualized rate. Core goods inflation covers all goods excluding energy and food costs; core services inflation covers all services excluding energy and shelter costs.

#### **Investment themes**

#### 1 Holding tight

- The U.S. is navigating two large and unprecedented shocks. The first: A massive, pandemic-induced shift in consumer spending most visible from services to goods created a mismatch in what the economy was set up to produce and what people wanted to buy. The second: a worker shortage as baby boomers age into retirement.
- Our assessment is that we are set for "full-employment stagnation." Most of the inflation and wage growth we've seen to date reflects the mismatch associated with the pandemic. That is now reversing, and inflation is set to fall further. But as the process of resolving the mismatch ends and labor shortages start to bind, we expect inflation to go on a rollercoaster ride, rising again in 2024. A smaller workforce means the rate of growth the economy will be able to sustain without resurgent inflation will be lower than in the past.
- We see central banks being forced to keep policy tight to lean against inflationary pressures. This is not a friendly backdrop for broad asset class returns, marking a break from the four decades of steady growth and inflation known as the Great Moderation.
- · Investment implication: Income is back. That motivates our overweight to short-dated U.S. Treasuries.

#### 2 Pivoting to new opportunities

- Greater volatility has brought more divergent security performance relative to the broader market. Benefiting from this requires getting more granular and eyeing opportunities on horizons shorter than our tactical one. We go granular by tilting portfolios to areas where we think our macro view is priced in.
- We think dispersion within and across asset classes or the extent to which prices deviate from an index will be higher in the new regime amid the various crosscurrents at play, allowing for granularity. That offers more ways to build portfolio "breadth" via uncorrelated exposures, in our view.
- We think it also means security selection, expertise and skill are even more important to achieving above benchmark returns. Relative value opportunities from potential market mispricings are also likely to be more abundant.
- Investment implication: We like quality in both equities and fixed income.

#### 3 Harnessing mega forces

- Mega forces are structural changes we think are poised to create big shifts in profitability across economies and sectors. These mega forces are digital disruption like artificial intelligence (AI), the rewiring of globalization driven by geopolitics, the transition to a low-carbon economy, aging populations and a fast-evolving financial system.
- The mega forces are not in the far future but are playing out today. The key is to identify the catalysts that can supercharge them and the likely beneficiaries and whether all of this is priced in today. We think granularity is key to find the sectors and companies set to benefit from mega forces.
- We think markets are still assessing the potential effects as Al applications could disrupt entire industries.
- Geopolitical fragmentation, like the strategic competition between the U.S. and China, is set to rewire global supply chains, we think.
- The low-carbon transition causing economies to decarbonize at varying speeds due to policy, tech innovation and shifting consumer and investor preferences. Markets have historically been slow to fully price in such shifts.
- We see profound changes in the financial system. Higher rates are accelerating changes in the role of banks and credit providers, shaping the future of finance.
- Investment implication: We are overweight AI as a multi-country, multi-sector investment cycle unfolds.

#### Week ahead

Oct. 17

UK unemployment, U.S. retail sales

Oct. 19

Japan trade data

Oct. 18 UK CPI; China Q3 GDP Oct. 20 Japan CPI

Asia is in focus this week: China faces weak consumer and export demand and the economic restart from Covid lockdowns is sputtering. We see <a href="the-economy-resetting-lower">the-economy-resetting-lower</a> than the pre-pandemic trend growth rate. <a href="Inflation-has returned in Japan">Inflation-has returned in Japan</a>. We see risks of spillovers to global bond markets as the central bank faces pressure to change its ultra-loose policy.

#### **Directional views**

Strategic (long-term) and tactical (6-12 month) views on broad asset classes, October 2023

Underw	reight Neutral	Overweight	Previous view	
Asset		Strategic	Tactical	Commentary
Equities	Developed	+1	-1	We are overweight equities in our strategic views as we estimate the overall return of stocks will be greater than fixed-income assets over the coming decade. Valuations on a long horizon do not appear stretched. Tactically, we stay underweight DM stocks but upgrade Japan. We are underweight the U.S. and Europe. Corporate earnings expectations don't fully reflect the economic stagnation we see. We see other opportunities in equities.
	Emerging	Neutral	Neutral	Strategically, we are neutral as we don't see significant earnings growth or higher compensation for risk. We go neutral tactically given a weaker growth trajectory. We prefer EM debt over equity.
Developed market government bonds	Nominal	1	● Neutral	Higher-for-longer policy rates have bolstered the case for short-dated government debt in portfolios on both tactical and strategic horizons. We stay strategically underweight U.S. nominal long-dated government bonds as we expect investors to demand more compensation for the risk of holding them. Tactically, we're neutral long-term Treasuries as the yield surge driven by expected policy rates approaches a peak. We're overweight euro area and UK bonds as we see more rate cuts than the market does.
	Inflation-linked	+3	Neutral	Our strategic views are maximum overweight DM inflation-linked bonds where we see higher inflation persisting – but we have trimmed our tactical view to neutral on current market pricing in the euro area.
Public credit and emerging market debt	Investment grade	4	-2	Strategically, we're underweight due to limited compensation above short-dated government bonds. We're underweight tactically to fund risk-taking elsewhere as spreads remain tight.
	High yield	Neutral	1	Strategically, we are neutral high yield as we see the asset class as more vulnerable to recession risks. We're tactically underweight. Spreads don't fully compensate for slower growth and tighter credit conditions we expect.
	EM debt	Neutral	+1	Strategically, we're neutral and see more attractive income opportunities elsewhere. Tactically, we're overweight hard currency EM debt due to higher yields. It is also cushioned from weakening local currencies as EM central banks cut policy rates.
<b>Private</b> markets	Income	+1	-	We are strategically overweight private markets income. For investors with a long-term view, we see opportunities in private credit as private lenders help fill a void left by a bank pullback.
	Growth	-1	_	Even in our underweight to growth private markets, we see areas like infrastructure equity as a relative bright spot.

Note: Views are from a U.S. dollar perspective. This material represents an assessment of the market environment at a specific time and is not intended to be a forecast of future events or a guarantee of future results. This information should not be relied upon by the reader as research or investment advice regarding any particular funds, strategy or security.

### **Granular views**

Six- to 12-month tactical views on selected assets vs. broad global asset classes by level of conviction, October 2023

Underweight Neutral Overweight		Previous view	
Asset View		Commentary	
Developed markets			
United States	-1	We are underweight the broad market – still our largest portfolio allocation. We don't think earnings expectations reflect the macro damage we expect. We recognize momentum is strong near term.	
Europe	4	We are underweight. We see the European Central Bank holding policy tight in a slowdown, and the support to growth from lower energy prices is fading.	
UK	Neutral	We are neutral. We find that attractive valuations better reflect the weak growth outlook and the Bank of England's sharp rate hikes to deal with sticky inflation.	
Japan	+1	We are overweight. We think stronger growth can help earnings top expectations. Stock buybacks and other shareholder-friendly actions may keep attracting foreign investors.	
Pacific ex-Japan	Neutral	We are neutral. China's restart is losing steam and we don't see valuations compelling enough to turn overweight.	
DM AI mega force	+1	We are overweight. We see a multi-country and multi-sector Al-centered investment cycle unfolding set to support revenues and margins.	
Emerging markets	Neutral	We are neutral. We see growth on a weaker trajectory and see only limited policy stimulus from China. We prefer EM debt over equity.	
China	Neutral	We are neutral. Growth has slowed. Policy stimulus is not as large as in the past. Yet it should stabilize activity, and valuations have come down. Structural challenges imply deteriorating long-term growth. Geopolitical risks persist.	
Short U.S. Treasuries	+1	We are overweight. We prefer short-term government bonds for income as interest rates stay higher for longer.	
Long U.S. Treasuries	• Neutral	We are neutral. The yield surge driven by expected policy rates is approaching a peak. We now see about equal odds that long-term yields swing in either direction.	
U.S. inflation-linked bonds	+1	We are overweight and prefer the U.S. over the euro area. We see market pricing underestimating sticky inflation.	
Euro area inflation- linked bonds	-1	We prefer the U.S. over the euro area. Markets are pricing higher inflation than in the U.S., even as the European Central Bank is set to hold policy tight, in our view.	
Euro area govt bonds	+1	We are overweight. Market pricing reflects policy rates staying higher for longer even as growth deteriorates. Widening peripheral bond spreads remain a risk.	
UK gilts	+1	We are overweight. Gilt yields are holding near their highest in 15 years. Markets are pricing in restrictive Bank of England policy rates for longer than we expect.	
Japanese govt bonds	1	We are underweight. We see upside risks to yields from the Bank of Japan winding down its ultra-loose policy.	
China govt bonds	Neutral	We are neutral. Bonds are supported by looser policy. Yet we find yields more attractive in short-term DM paper.	
Global IG credit	-2	We are underweight. We take advantage of tight credit spreads to fund increased risk-taking elsewhere in the portfolio. We look to up the allocation if growth deteriorates.	
U.S. agency MBS	+1	We're overweight. We see agency MBS as a high-quality exposure within diversified bond allocations.	
Global high yield	-1	We are underweight. Spreads do not fully compensate for slower growth and tighter credit conditions we anticipate.	
Asia credit	Neutral	We are neutral. We don't find valuations compelling enough to turn more positive.	
Emerging hard currency	+1	We are overweight. We prefer emerging hard currency debt due to higher yields. It is also cushioned from weakening local currencies as EM central banks start to cut policy rates.	
Emerging local currency	Neutral	We are neutral. Yields have fallen closer to U.S. Treasury yields. Plus, central bank rate cuts could put downward pressure on EM currencies, dragging on potential returns.	
	Developed markets  United States  Europe  UK  Japan  Pacific ex-Japan  DM AI mega force  Emerging markets  China  Short U.S. Treasuries  U.S. inflation-linked bonds  Euro area inflation-linked bonds  Euro area govt bonds  UK gilts  Japanese govt bonds  China govt bonds  China govt bonds  Global IG credit  U.S. agency MBS  Global high yield  Asia credit  Emerging hard currency  Emerging local	Developed markets  United States  UK  Europe  Japan  Pacific ex-Japan  DM AI mega force  Emerging markets  China  Short U.S. Treasuries  Long U.S. Treasuries  U.S. inflation-linked bonds  Euro area inflation-linked bonds  UK gilts  Japanese govt bonds  China govt bonds  China govt bonds  Global IG credit  U.S. agency MBS  H  Global high yield  Asia credit  Emerging local currency  Emerging local currency  H  Europe  Japanese Japan  Neutral  LEMERGING MBS	

Past performance is not a reliable indicator of current or future results. It is not possible to invest directly in an index. Note: Views are from a U.S. dollar perspective. This material represents an assessment of the market environment at a specific time and is not intended to be a forecast or guarantee of future results. This information should not be relied upon as investment advice regarding any particular fund, strategy or security.

BIIM1023U/M-3171084-5/6

#### **BlackRock Investment Institute**

The <u>BlackRock Investment Institute</u> (BII) leverages the firm's expertise and generates proprietary research to provide insights on macroeconomics, sustainable investing, geopolitics and portfolio construction to help Blackrock's portfolio managers and clients navigate financial markets. BII offers strategic and tactical market views, publications and digital tools that are underpinned by proprietary research.

General disclosure: This material is intended for information purposes only, and does not constitute investment advice, a recommendation or an offer or solicitation to purchase or sell any securities to any person in any jurisdiction in which an offer, solicitation, purchase or sale would be unlawful under the securities laws of such jurisdiction. The opinions expressed are as f Oct. 16, 2023, and are subject to change without notice. Reliance upon information in this material is at the sole discretion of the reader. Investing involves risks. This information is not intended to be complete or exhaustive and no representations or warranties, either express or implied, are made regarding the accuracy or completeness of the information contained herein. This material may contain estimates and forward-looking statements, which may include forecasts and do not represent a guarantee of future performance.

In the U.S. and Canada, this material is intended for public distribution, In EMEA, in the UK and Non-European Economic Area (EEA) countries: this is Issued by BlackRock Investment Management (UK) Limited, authorised and regulated by the Financial Conduct Authority. Registered office: 12 Throgmorton Avenue, London, EC2N 2DL. Tel: + 44 (0)20 7743 3000. Registered in England and Wales No. 02020394. For your protection telephone calls are usually recorded. Please refer to the Financial Conduct Authority website for a list of authorised activities conducted by BlackRock. In the European Economic Area (EEA); this is Issued by BlackRock (Netherlands) B.V. is authorised and regulated by the Netherlands Authority for the Financial Markets. Registered office Amstelplein 1, 1096 HA, Amsterdam, Tel: 020 - 549 5200, Tel: 31-20-549-5200. Trade Register No. 17068311 For your protection telephone calls are usually recorded. In Italy, for information on investor rights and how to raise complaints please go to https://www.blackrock.com/corporate/compliance/investor-right available in Italian. In Switzerland, for qualified investors in Switzerland: This document is marketing material. Until 31 December 2021, this document shall be exclusively made available to, and directed at, qualified investors as defined in the Swiss Collective Investment Schemes Act of 23 June 2006 ("CISA"), as amended. From 1 January 2022, this document shall be exclusively made available to, and directed at, qualified investors as defined in Article 10 (3) of the CISA of 23 June 2006, as amended, at the exclusion of qualified investors with an opting-out pursuant to Art. 5 (1) of the Swiss Federal Act on Financial Services ("FinSA"). For information on art. 8 / 9 Financial Services Act (FinSA) and on your client segmentation under art. 4 FinSA, please see the following website: www.blackrock.com/finsa For investors in Israel: BlackRock Investment Management (UK) Limited is not licensed under Israel's Regulation of Investment Advice, Investment Marketing and Portfolio Management Law, 5755-1995 (the "Advice Law"), nor does it carry insurance thereunder. In South Africa, please be advised that BlackRock Investment Management (UK) Limited is an authorized financial services provider with the South African Financial Services Board, FSP No. 43288. In the DIFC this material can be distributed in and from the Dubai International Financial Centre (DIFC) by BlackRock Advisors (UK) Limited – Dubai Branch which is regulated by the Dubai Financial Services Authority (DFSA). This material is only directed at 'Professional Clients' and no other person should rely upon the information contained within it. Blackrock Advisors (UK) Limited - Dubai Branch is a DIFC Foreign Recognised Company registered with the DIFC Registrar of Companies (DIFC Registered Number 546), with its office at Unit 06/07, Level 1, AI Fattan Currency House, DIFC, PO Box 506661, Dubai, UAE, and is regulated by the DFSA to engage in the regulated activities of 'Advising on Financial Products' and 'Arranging Deals in Investments' in or from the DIFC, both of which are limited to units in a collective investment fund (DFSA Reference Number F000738). In the Kingdom of Saudi Arabia, issued in the Kingdom of Saudi Arabia (KSA) by BlackRock Saudi Arabia (BSA), authorised and regulated by the Capital Market Authority (CMA), License No. 18-192-30. Registered under the laws of KSA. Registered office: 29th floor, Olaya Towers - Tower B, 3074 Prince Mohammed bin Abdulaziz St., Olaya District, Riyadh 12213 - 8022, KSA, Tel: +966 11 838 3600. The information contained within is intended strictly for Sophisticated Investors as defined in the CMA Implementing Regulations. Neither the CMA or any other authority or regulator located in KSA has approved this information. In the United Arab Emirates this material is only intended for -natural Qualified Investor as defined by the Securities and Commodities Authority (SCA) Chairman Decision No. 3/R.M. of 2017 concerning Promoting and Introducing Regulations. Neither the DFSA or any other authority or regulator located in the GCC or MENA region has approved this information. In the State of Kuwait, those who meet the description of a Professional Client as defined under the Kuwait Capital Markets Law and its Executive Bylaws. In the Sultanate of Oman, to sophisticated institutions who have experience in investing in local and international securities, are financially solvent and have knowledge of the risks associated with investing in securities. In Qatar, for distribution with pre-selected institutional investors or high net worth investors. In the Kingdom of Bahrain, to Central Bank of Bahrain (CBB) Category 1 or Category 2 licensed investment firms, CBB licensed banks or those who would meet the description of an Expert Investor or Accredited Investors as defined in the CBB Rulebook. The information contained in this document, does not constitute and should not be construed as an offer of, invitation, inducement or proposal to make an offer for, recommendation to apply for or an opinion or quidance on a financial product, service and/or strategy. In Singapore, this is issued by BlackRock (Singapore) Limited (Co. registration no. 200010143N). This advertisement or publication has not been reviewed by the Monetary Authority of Singapore. In Hong Kong, this material is issued by BlackRock Asset Management North Asia Limited and has not been reviewed by the Securities and Futures Commission of Hong Kong. In South Korea, this material is for distribution to the Qualified Professional Investors (as defined in the Financial Investment Services and Capital Market Act and its sub-regulations). In Taiwan, independently operated by BlackRock Investment Management (Taiwan) Limited. Address: 28F., No. 100, Songren Rd., Xinyi Dist., Taipei City 110, Taiwan. Tel: (02)23261600. In Japan, this is issued by BlackRock Japan. Co., Ltd. (Financial Instruments Business Operator: The Kanto Regional Financial Bureau. License No375, Association Memberships: Japan Investment Advisers Association, the Investment Trusts Association, Japan, Japan Securities Dealers Association, Type II Financial Instruments Firms Association.) For Professional Investors only (Professional Investor is defined in Financial Instruments and Exchange Act). In Australia, issued by BlackRock Investment Management (Australia) Limited ABN 13 006 165 975 AFSL 230 523 (BIMAL). The material provides general information only and does not take into account your individual objectives, financial situation, needs or circumstances. In NewZealand, issued by BlackRock Investment Management (Australia) Limited ABN 13006 165 975, AFSL 230 523 (BIMAL) for the exclusive use of the recipient, who warrants by receipt of this material that they are a wholesale client as defined under the New Zealand Financial Advisers Act 2008. In China, this material may not be distributed to individuals resident in the People's Republic of China ("PRC", for such purposes, excluding Hong Kong, Macau and Taiwan) or entities registered in the PRC unless such parties have received all the required PRC government approvals to participate in any investment or receive any investment advisory or investment management services. For Other APAC Countries, this material is issued for Institutional Investors only (or professional/sophisticated/qualified investors, as such term may apply in local jurisdictions). In Latin America, no securities regulator within Latin America has confirmed the accuracy of any information contained herein. The provision of investment management and investment advisory services is a regulated activity in Mexico thus is subject to strict rules. For more information on the Investment Advisory Services offered by BlackRock Mexico please refer to the Investment Services Guide available at www.blackrock.com/mx

©2023 BlackRock, Inc. All Rights Reserved. **BLACKROCK** is a trademark of BlackRock, Inc., or its subsidiaries in the United States and elsewhere. All other trademarks are those of their respective owners.

BlackRock.

Not FDIC Insured • May Lose Value • No Bank Guarantee