# Weekly commentary

BlackRock.

April 25, 2022

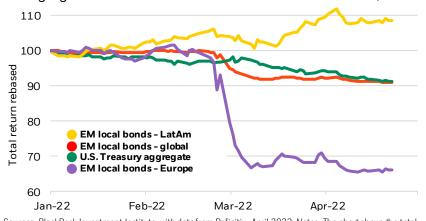
#### The differentiated appeal of EM debt

- We like emerging market (EM) local debt within an overall bond underweight.
   Much monetary tightening has been done, and valuations are compelling.
- U.S. Treasury yields hit new three-year highs last week, and equities fell. We still think stocks can weather the yield rise in the inflationary backdrop.
- U.S. and euro area data this week may show how the supply shock of the Ukraine war is affecting growth. We expect Europe to be hit harder than the U.S.

Inflation and hawkish central bank talk have spooked investors and led to bond losses not seen since the 1980s in developed markets (DMs). EM debt has also suffered, even ahead of the stress test of higher DM policy rates. The good news: Many EM central banks were early in raising rates to try to rein in inflation. This approach has created compelling yield and currency valuations, in our view. Broad indexes hide a lot of differentiation, so it's key to analyze the underlying exposures.

#### A tale of different EMs

Emerging market local debt vs. U.S. Treasuries total returns, 2022



Sources: BlackRock Investment Institute, with data from Refinitiv, April 2022. Notes: The chart shows the total returns for emerging market local-currency bonds compared with U.S. Treasury bonds based on the JP Morgan GBI-EM Global Diversified and regional (LatAm and Europe) indexes and Bloomberg U.S. Treasury USD index.

It's been an *annus horribilis* for bonds everywhere this year – except in some corners of the emerging world. Why? Scarcity inflation has arrived. Supply shocks have created shortages of goods, energy and food that are driving up prices. This has spurred DM central banks to signal faster policy normalization than markets expected and resulted in bond yields rocketing upward. Local-currency EM debt (the red line in the chart) has suffered alongside U.S. Treasuries (green line) so far this year. It's key to realize broad EM indexes hide a lot of differentiation. Local-currency debt of commodities producers such as Latin America (yellow line) and the Middle East & Africa have actually posted gains this year, outperforming debt of commodities-consuming Asia and Europe (purple line). The latter was directly hit by the fall-out of Russia's invasion of Ukraine.



#### Wei Li Global Chief Investment Strategist – BlackRock

Investment Institute



## Scott Thiel Chief Fixed Income Strategist – BlackRock Investment Institute



### Axel Christensen Chief Investment Strategist

LatAm & Iberia – BlackRock Investment Institute



#### **Beata Harasim**

Senior Investment Strategist

– BlackRock Investment
Institute

Visit BlackRock Investment Institute for insights on global economy, markets and geopolitics.

BlackRock Investment Institute How about the risk of the Fed's upcoming rate hikes? This has often spelled trouble for EM assets. Investors have tended to demand a higher risk premium for holding them. Fed tightening also has frequently come with a stronger U.S. dollar, pressuring EM entities with hard-currency borrowings. We see the Fed's impact as more limited this time. First, the Fed is rightly racing to normalize policy, but we believe it won't fully deliver on its hawkish rate hike plans in the end. Second, we expect the sum total of rate hikes to be historically low given the level of inflation.

We also see a strong starting position for EM debt, given cheapened EM currencies, improved external balances, decreased foreign ownership and attractive coupon income. The main reason: Many EM central banks have been ahead of the curve in raising interest rates to fight inflation, as we noted in <u>Liftoff? EM has already taken off</u> of November 2021. This means they are much further along on the path to policy normalization than DM central banks. Real yields, or inflation-adjusted yields, have been edging into positive territory in some countries.

What are the risks? DM central banks could push rates to levels that destroy growth in an effort to rein in inflation. This would deal a blow to EM countries already struggling with high import prices of commodities and rising debt piles as a result of COVID relief programs. Alternatively, some EM countries could see runaway inflation, forcing their central banks to slam the brakes. And some could face social unrest in the face of fast-rising prices of food and other basic goods.

It's important to realize broad EM indexes hide a lot of differentiation. EM equity indexes, for example, are heavily weighted toward Asia. The benchmark GBI EM Diversified local-currency index has a 10% cap on any one sovereign issuer, giving more diversification and exposure to commodities exporters. It also means investors may need to go beyond indexes to get the exposures they are bullish on – and avoid the ones they have little confidence in. EM assets tend to offer fertile ground for security selection, we find, compared with heavily researched asset classes such as DM large-cap equities.

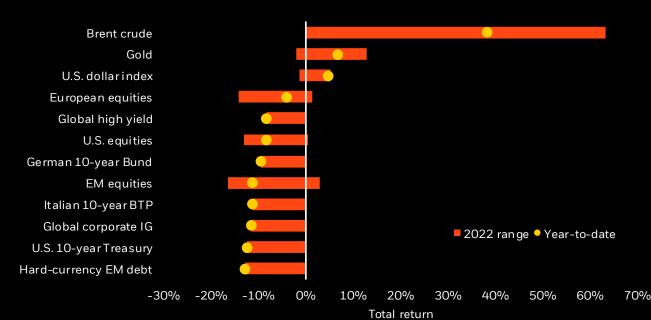
Our bottom line: We maintain a modest overweight to EM local-currency debt amid an overall underweight to bonds. Much monetary tightening is already done, and valuations are compelling. We are neutral hard-currency EM debt. It is sensitive to rising U.S. rates, and valuations are now less attractive vis-à-vis U.S. credit. We prefer to take EM risk in debt, rather than equities. We prefer DM stocks because of EM's challenged restart dynamics, inflation pressures and tighter policies.

#### Market backdrop

Yields on 10-year U.S. Treasuries rose to near 3% last week, levels not seen since late 2018. Equities ended down as the first-quarter earnings season gathered steam. We still think stocks can perform even as yields rise in the inflationary backdrop. The IMF forecasts much higher inflation and weaker growth, especially in Europe, due to the supply shock emanating from the Ukraine war. We believe downside risks to growth in China have increased amid Covid lockdowns.

#### **Assets in review**

Selected asset performance, 2022 year-to-date return and range



Past performance is not a reliable indicator of current or future results. Indexes are unmanaged and do not account for fees. It is not possible to invest directly in an index. Sources: BlackRock Investment Institute, with data from Refinitiv Datastream as of April 22, 2022. Notes: The two ends of the bars show the lowest and highest returns at any point this year to date, and the dots represent current year-to-date returns. Emerging market (EM), high yield and global corporate investment grade (IG) returns are denominated in U.S. dollars, and the rest in local currencies. Indexes or prices used are: spot Brent crude, ICE U.S. Dollar Index (DXY), spot gold, MSCI Emerging Markets Index, MSCI Europe Index, Refinitiv Datastream 10-year benchmark government bond index (U.S., Germany and Italy), Bank of America Merrill Lynch Global High Yield Index, J.P. Morgan EMBI Index, Bank of America Merrill Lynch Global Broad Corporate Index and MSCI USA Index

#### **Macro insights**

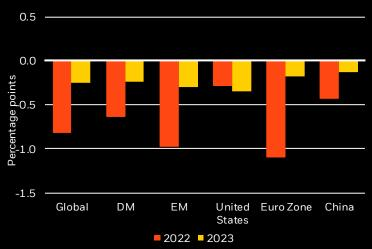
The International Monetary Fund (IMF) is expecting weaker global growth and higher inflation – especially in Europe – due to the shock emanating from the war in Ukraine. We agree. This is <u>a new supply shock</u> on top of the existing one driven by the post-pandemic restart of economic activity.

The IMF now expects global growth to be 3.6% this year and next, a downgrade of 0.8 and 0.2 percentage points respectively. See the chart. The impact of the war is greatest on Russia and the euro area, which together account for two-thirds of the downgrade. The IMF also expects elevated commodity prices to drive headline inflation rates even higher. It now sees U.S. inflation peaking near 9% later this year. The IMF echoes our view that the <a href="supply-driven inflation">supply-driven inflation</a> puts central banks in a bind. They want to lift policy rates quickly but try to avoid slamming the brakes on the economy.

Where do we differ? The IMF projects inflation to fall back to target even without overly aggressive policy tightening. We see inflation settling for a time above target, at around 3%. See our macro insights hub.

#### IMF cuts growth forecasts

IMF GDP growth forecast revisions, April 2022 vs. January 2022



Sources: BlackRock Investment Institute, IMF World Economic Outlook. Notes: The chart shows revisions to IMF growth forecasts made in April 2022 versus those made in January 2022.

#### **Investment themes**

#### 1 Living with inflation

- We expect central banks to quickly normalize policy. We see a higher risk of the Federal Reserve slamming the brakes on the economy to deal with supply-driven inflation after raising rates for the first time since the pandemic.
- The Fed has projected a large and rapid increase in rates over the next two years. We see the Fed delivering on its projected rate path this year but then pausing to evaluate the effects on growth.
- Normalization means that central banks are unlikely to come to the rescue to halt a growth slowdown by cutting
  rates. The risk of inflation expectations becoming unanchored has increased as inflation becomes more persistent.
- We believe the eventual sum total of rate hikes will be historically low, given the level of inflation. DM central banks have already demonstrated they are more tolerant of inflation.
- The Bank of England hiked rates for a third time but signaled that it may pause policy normalization on concerns about the growth outlook from spiraling energy costs. This is the bind other central banks will likely face this year.
- The European Central Bank has also struck a hawkish tone, planning to wind down asset purchases and leaving the door open for a rate increase later this year. We expect it to adopt a flexible stance in practice given the material hit to growth we see from higher energy prices.
- Investment implication: We prefer equities over fixed income and overweight inflation-linked bonds.

#### 2 Cutting through confusion

- We had thought the unique mix of events the restart of economic activity, virus strains, supply-driven inflation and new central bank frameworks could cause markets and policymakers to misread the current surge in inflation.
- We saw the confusion play out with the aggressively hawkish repricing in markets this year and central banks have sometimes been inconsistent in their messages and economic projections, in our view.
- The Russia-Ukraine conflict has aggravated inflation pressures and has put central banks in a bind. Trying to contain inflation will be more costly to growth and employment, and they can't cushion the growth shock.
- . The sum total of expected rate hikes hasn't changed much even with the Fed's hawkish shift.
- Investment implication: We have tweaked our risk exposure to favor equities at the expense of credit.

#### 3 Navigating net zero

- Climate risk is investment risk, and the narrowing window for governments to reach net-zero goals means that investors need to start adapting their portfolios today. The net-zero journey is not just a 2050 story; it's a now story.
- The West's decision to reduce reliance on Russian fossil fuels will encourage fossil fuel producers elsewhere to increase output, but we don't expect an overall increase in global supply and demand. We see the drive for greater energy security accelerating the transition in the medium term, especially in Europe.
- The green transition comes with costs and higher inflation, yet the economic outlook is unambiguously brighter than a scenario of no climate action or a disorderly transition. Both would generate lower growth and higher inflation, in our view. Risks around a disorderly transition are high particularly if execution fails to match governments' ambitions to cut emissions.
- We favor sectors with clear transition plans. Over a strategic horizon, we like sectors that stand to benefit more from the transition, such as tech and healthcare, because of their relatively low carbon emissions.
- Investment implication: We favor DM equities over EM as we see them as better positioned in the green transition.

#### Week ahead

U.S. durable goods and consumer **April 26** 

confidence data

**April 29** 

Euro area GDP and HICP Flash; U.S. consumption; Russia central bank meeting

Germany CPI and HICP; U.S. GDP **April 28** Q1 Advance; Bank of Japan meets

April 30

China manufacturing PMI

This week's highlights will be U.S. and euro area inflation and GDP data releases that further reveal the growth impact of the stagflationary supply shock from the war in Ukraine. We expect Europe to feel the hit more than the U.S. China manufacturing data will likely reflect how a spike in COVID cases is restricting activity.

#### **Directional views**

Strategic (long-term) and tactical (6-12 month) views on broad asset classes, April 2022

Underweight	Neutral	Overweight	Previous view	
Asset	Strategic viev	v	Tactical view	
Equities	*	2	+1	We increased our strategic equities overweight in the early 2022 selloff. We saw an opportunity for long-term investors in equities because of the combination of low real rates, strong growth and a change in valuations. Incorporating climate change in our expected returns brightens the appeal of developed market equities given the large weights of sectors such as tech and healthcare in benchmark indices. Tactically, we favor developed market equities over emerging market stocks, with a preference for the U.S. and Japan over Europe.
Credit	-1		-1	We are underweight credit on a strategic and tactical basis against a backdrop of rising interest rates and high valuations. We prefer to take risk in equities instead. Tactically, we overweight local-currency EM debt on attractive valuations and potential income. A large risk premium compensates investors for inflation risk, in our view.
Govt bonds	-1		-1	We are strategically underweight nominal government bonds given their diminished ability to act as portfolio diversifiers with yields near lower bounds. We see investors demanding higher compensation for holding government bonds amid rising inflation and debt levels. We prefer inflation-linked bonds instead. Tactically, we also underweight government bonds as we see the direction of travel for long-term yields as higher – even as yields have surged in 2022. We prefer inflation-linked bonds as portfolio diversifiers in the higher inflation regime.
Private markets	Neutral			We believe non-traditional return streams, including private credit, have the potential to add value and diversification. Our neutral view is based on a starting allocation that is much larger than what most qualified investors hold. Many institutional investors remain underinvested in private markets as they overestimate liquidity risks, in our view. Private markets are a complex asset class and not suitable for all investors.

Note: Views are from a U.S. dollar perspective. This material represents an assessment of the market environment at a specific time and is not intended to be a forecast of future events or a guarantee of future results. This information should not be relied upon by the reader as research or investment advice regarding any particular funds, strategy or security.

#### **Granular views**

Six- to 12-month tactical views on selected assets vs. broad global asset classes by level of conviction, April 2022

Underweight Neutral	Overweight	Previous view
Asset	View	Commentary
Developed markets	+2	We overweight DM stocks amid supportive fundamentals, robust earnings and low real yields. We see many DM companies well positioned in the inflationary backdrop thanks to pricing power. We prefer the U.S. and Japan over Europe.
United States	+2	We overweight U.S. equities due to still strong earnings momentum. We see the Fed not fully delivering on its hawkish rate projections. We like the market's quality factor for its resiliency to a broad range of economic scenarios.
Europe	+1	We are moderately overweight European equities as we expect the energy shock to hit European growth hard. We like the market's cyclical bend in the inflationary backdrop and expect the ECB to only slowly normalize policy.
UK	Neutral	We are neutral UK equities. We see the market as fairly valued and prefer other DM equities such as U.S. and Japanese stocks.
Japan	+2	We are overweight Japan equities on supportive monetary and fiscal policies - and the prospect of higher dividends and share buybacks.
China	+1	We now see Chinese stocks as more risky, but improved valuations leave us moderately overweight. China's ties to Russia have created a new geopolitical concern that requires more compensation for holding Chinese assets, we think.
Emerging markets	Neutral	We are neutral EM equities and prefer DM equities, given more challenged restart dynamics, higher inflation pressures and tighter policies in EM.
Asia ex-Japan	Neutral	We are neutral Asia ex-Japan equities. We prefer more targeted exposure to China because of easing monetary and regulatory policy.
U.S. Treasuries	-1	We underweight U.S. Treasuries even as yields have surged this year. We see long-term yields move up further as investors demand a higher premium for holding governments bonds. We prefer short-maturity bonds instead.
Treasury Inflation- Protected Securities	+1	We overweight U.S. TIPS as we see inflation as persistent and settling above pre- Covid levels. We prefer TIPS as diversifiers in the inflationary backdrop.
European government bonds	-1	We underweight European government bonds. We see yields heading higher even as markets have adjusted to price in an end to negative rates and beyond.
UK gilts	Neutral	We are neutral UK Gilts. We see market expectations of rate hikes as overdone amid constrained supply and weakening growth.
China government bonds	+1	We overweight Chinese government bonds. Easier monetary policy alongside the relative stability of interest rates and potential income brighten their appeal.
Global investment grade	-1	We underweight investment grade credit amid tight spreads and interest rate risk. We see more value in equities instead.
Global high yield	Neutral	We are neutral high yield. We do not expect credit spreads to tighten but find the income potential attractive. We prefer to take risk in equities.
Emerging market – hard currency	Neutral	We are neutral hard-currency EM debt. We expect it to gain support from higher commodities prices but remain vulnerable to rising U.S. yields.
Emerging market – local currency	+1	We are modestly overweight local-currency EM debt on attractive valuations and potential income. Higher yields already reflect EM monetary policy tightening, in our view, and offer compensation for interest rate risk.
Asia fixed income	+1	We stay overweight Asia fixed income. We find valuations in China compelling relative to risks. Outside China, we like Asian sovereigns and credit for income.

Past performance is not a reliable indicator of current or future results. It is not possible to invest directly in an index. Note: views are from a U.S. dollar perspective. This material represents an assessment of the market environment at a specific time and is not intended to be a forecast or guaran tee of future results. This information should not be relied upon as investment advice regarding any particular fund, strategy or security.

#### BlackRock Investment Institute

The <u>BlackRock Investment Institute</u> (BII) leverages the firm's expertise and generates proprietary research to provide insights on the global economy, markets, geopolitics and long-term asset allocation – all to help our clients and portfolio managers navigate financial markets. BII offers strategic and tactical market views, publications and digital tools that are underpinned by proprietary research.

**General disclosure:** This material is intended for information purposes only, and does not constitute investment advice, a recommendation or an offer or solicitation to purchase or sell any securities to any person in any jurisdiction in which an offer, solicitation, purchase or sale would be unlawful under the securities laws of such jurisdiction. The opinions expressed are as of April 25, 2022 and are subject to change without notice. Reliance upon information in this material is at the sole discretion of there ader. Investing involves risks.

In the U.S. and Canada, this material is intended for public distribution. In EMEA Until 31 December 2020, issued by BlackRock Investment Management (UK) Limited, authorized and regulated by the Financial Conduct Authority. Registered office: 12 Throgmorton Avenue, London, EC2N 2DL Tel: + 44 (0)20 7743 3000. Registered in England and Wales No. 2020394, has issued this document for access by Professional Clients only and no other person should rely upon the information contained within it. For your protection telephone calls are usually recorded. Please refer to the Financial Conduct Authority website for a list of authorized activities conducted by BlackRock. From 1 January 2021, in the event the United Kingdom and the European Union do not enter into an arrangement which permits United Kingdom firms to offer and provide financial services into the European Union, the issuer of this material is:(i) BlackRock Investment Management (UK) Limited for all outside of the European Union; and (ii) BlackRock (Netherlands) B.V. for in the European Union, BlackRock (Netherlands) B.V. is authorized and regulated by the Netherlands Authority for the Financial Markets. Registered office Amstelplein 1, 1096 HA, Amsterdam, Tel: 020 - 549 5200, Tel: 31-20-549-5200. Trade Register No. 17068311 For your protection telephone calls are usually recorded. In Switzerland, for qualified investors in Switzerland: This document is marketing material. Until 31 December 2021, this document shall be exclusively made available to, and directed at, qualified investors as defined in the Swiss Collective Investment Schemes Act of 23 June 2006 ("CISA"), as amended. From 1 January 2022, this document shall be exclusively made available to, and directed at, qualified investors as defined in Article 10 (3) of the CISA of 23 June 2006, as amended, at the exclusion of qualified investors with an opting-out pursuant to Art. 5 (1) of the Swiss Federal Act on Financial Services ("FinSA"). For information on art. 8 / 9 Financial Services Act (FinSA) and on your client segmentation under art. 4 FinSA, please see the following website: www.blackrock.com/finsa. For investors in Is rael: BlackRock Investment Management (UK) Limited is not licensed under Israel's Regulation of Investment Advice, Investment Marketing and Portfolio Management Law, 5755-1995 (the "Advice Law"), nor does it carry insurance thereunder. In South Africa, please be advised that BlackRock Investment Management (UK) Limited is an authorized financial services provider with the South African Financial Services Board, FSP No. 43288. In the DIFC this material can be distributed in and from the Dubai International Financial Centre (DIFC) by BlackRock Advisors (UK) Limited — Dubai Branch which is regulated by the Dubai Financial Services Authority (DFSA). This material is only directed at 'Professional Clients' and no other person should rely upon the information contained within it. Blackrock Advisors (UK) Limited - Dubai Branch is a DIFC Foreign Recognised Company registered with the DIFC Registrar of Companies (DIFC Registered Number 546), with its office at Unit 06/07, Level 1, AlFattan Currency House, DIFC, PO Box 506661, Dubai, UAE, and is regulated by the DFSA to engage in the regulated activities of 'Advising on Financial Products' and 'Arranging Deals in Investments' in or from the DIFC, both of which are limited to units in a collective investment fund (DFSA Reference Number F000738). Inthe Kingdom of Saudi Arabia, issued in the Kingdom of Saudi Arabia (KSA) by BlackRock Saudi Arabia (BSA), authorized and regulated by the Capital Market Authority (CMA), License No. 18-192-30. Registered under the laws of KSA. Registered office: 29th floor, Olaya Towers – Tower B, 3074 Prince Mohammed bin Abdulaziz St, Olaya District, Riyadh 12213 – 8022, KSA, Tel: +966 11 838 3600. The information contained within is intended strictly for Sophisticated Investors as defined in the CMA Implementing Regulations. Neither the CMA or any other authority or regulator located in KSA has approved this information. The information contained within, does not constitute and should not be construed as an offer of, invitation or proposal to make an offer for, recommendation to apply for or an opinion or guidance on a financial product, service and/or strategy. Any distribution, by whatever means, of the information within and related material to persons other than those referred to above is strictly prohibited. In the United Arab Emirates this material is only intended for -natural Qualified Investor as defined by the Securities and Commodities Authority (SCA) Chairman Decision No. 3/RM. of 2017 concerning Promoting and Introducing Regulations. Neither the DFSA or any other authority or regulator located in the GCC or MENA region has approved this information. In the State of Kuwait, those who meet the description of a Professional Client as defined under the Kuwait Capital Markets Law and its Executive Bylaws. In the Sultanate of Oman, to sophisticated institutions who have experience in investing in local and international securities, are financially solvent and have knowledge of the risks associated with investing in securities. In Qatar, for distribution with pre-selected institutional investors or high networth investors. In the Kingdom of Bahrain, to Central Bank of Bahrain (CBB) Category 1 or Category 2 licensed investment firms, CBB licensed banks or those who would meet the description of an Expert Investor or Accredited Investors as defined in the CBB Rulebook. The information contained in this document, does not constitute and should not be construed as an offer of, invitation, inducement or proposal to make an offer for, recommendation to apply for or an opinion or guidance on a financial product, service and/or strategy. In Singapore, this is issued by BlackRock (Singapore) Limited (Co. registration no. 200010143N). This advertisement or publication has not been reviewed by the Monetary Authority of Sing apore. In Hong Kong, this material is issued by BlackRock Asset Management North Asia Limited and has not been reviewed by the Securities and Fu tures Commission of Hong Kong. In South Korea, this material is for distribution to the Qualified Professional Investors (as defined in the Financial Investment Services and Capital Market Act and its sub-regulations). In Taiwan, independently operated by BlackRock Investment Management (Taiwan) Limited. Address: 28F., No. 100, Songren Rd., Xinyi Dist, Taipei City 110, Taiwan. Tel: (02)23261600. In Japan, this is issued by BlackRock Japan. Co., Ltd. (Financial Instruments Business Operator: The Kanto Regional Financial Bureau. License No375, Association Memberships: Japan Investment Advisers Association, the Investment Trusts Association, Japan, Japan Securities Dealers Association, Type II Financial Instruments Firms Association.) For Professional Investors only (Professional Investor is defined in Financial Instruments and Exchange Act). In Australia, issued by BlackRock Investment Management (Australia) Limited ABN 13 006 165 975 AFSL 230 523 (BIMAL). The material provides general information only and does not take into account your individual dojectives, financial situation, needs or circumstances. In China, this material may not be distributed to individuals resident in the People's Republic of China ("PRC", for such purposes, excluding Hong Kong, Macau and Taiwan) or entities registered in the PRC unless such parties have received all the required PRC government approvals to participate in any investment or receive any investment advisory or investment management services. For Other APAC Countries, this material is issued for Institutional Investors only (or professional/sophisticated /qualified investors, as such term may apply in local jurisdictions). In Latin America, for institutional investors and financial intermediaries only (not for public distribution). This material is for educational purposes only it is your responsibility to inform yourself of, and to observe, all applicable laws and regulations of your relevant jurisdiction. The securities regulators of any country within Latin America have not confirmed the accuracy of any information contained herein. No information discussed herein can be provided to the general public in Latin America. In Mexico, these materials are being shared in the understanding that the addressee is an Institutional or Qualified investor as defined under Mexican Securities (Ley del Mercado de Valores).

©2022 BlackRock, Inc. All Rights Reserved. **BLACKROCK** is a trademark of BlackRock, Inc., or its subsidiaries in the United States and elsewhere. All other trademarks are those of their respective owners.

**BlackRock** 

Not FDIC Insured • May Lose Value • No Bank Guarantee